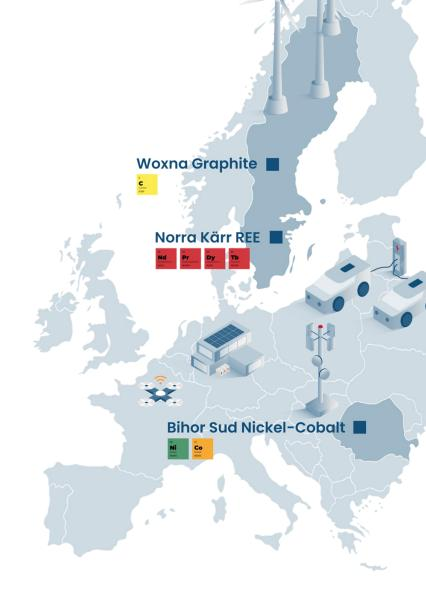


Critical Raw Materials in Europe

September 2023

TSX.V: LEM Nasdaq First North: LEMSE OTCQB: LEMIF FRA: 7FL



DISCLAIMER

This presentation is not directed to, or intended for distribution to or use by, any person or entity that is a citizen or resident or located in any locality, state, country or other jurisdiction where such distribution, publication, availability or use would be contrary to law or regulation or which would require any registration or licensing within such jurisdiction.

This presentation does not constitute or form a part of, and should not be construed as an offer, solicitation or invitation to subscribe for, underwrite or otherwise acquire, any securities of Leading Edge, nor shall it or any part of it form the basis of or be relied on in connection with any contract or commitment whatsoever. Certain information in this presentation contains forward-looking statements and forward-looking information within the meaning of applicable Canadian securities laws (collectively "forward-looking statements"). When used in this document, the words "may", "would", "could", "will", "anticipate", "espect", "estimate", "intend", "believe" and similar expressions are intended to identify forward-looking statements. Such statements reflect our current views with respect to future events and are subject to risks and uncertainties. All statements, other than statements of historical fact are forward-looking statements. Forward-looking statements are based on the beliefs and expectations of Leading Edge as well as assumptions made by and information currently available to Leading Edge's management. Such statements reflect the current risks, uncertainties and assumptions related to certain factors including but not limited to, all costs varying significantly from estimates, production rates varying from estimates, changes in metal markets, changes in equity markets, availability and costs of financing needed in the future, equipment failure, unexpected geological conditions, imprecision in resource estimates or metal recoveries, ability to complete future drill programs, drill program results varying from expertations, delays in obtaining or failure to obtain necessary permits and approvals from local authorities, community relations, the potential impact of epidemics, pandemics or other public health crises, including the current outbreak of the novel coronavirus known as COVID-19 on the Company's business, timing and outcome of litigation, the technical viability of a project and other develo

The Woxna project has never defined a mineral reserve. On June 9, 2021, Leading Edge announced the results of an independent preliminary economic assessment for the development of Woxna (the "2021 Woxna PEA"), the full details of which are included in a technical report entitled "NI 43-101 Technical Report – Woxna Graphite" prepared for Woxna Graphite AB with effective date June 9, 2021 and issue date July 23, 2021, available on Leading Edge's website <u>www.leadingedgematerials.com</u> and under its SEDAR profile <u>www.sedar.ca</u>. The 2021 Woxna PEA is preliminary in nature, it includes inferred mineral resources that are considered too speculative geologically to have the economic considerations applied to them that would enable them to be categorized as mineral reserves, and there is no certainty that the preliminary economic assessment will be realized. Mineral resources that are not mineral reserves do not have demonstrated economic viability.

On July 22, 2021, Leading Edge announced the results of an independent preliminary economic assessment for the development of Norra Kärr (the "2021 Norra Kärr PEA"), the full details of which are included in a technical report titled "PRELIMINARY ECONOMIC ASSESSMENT OF NORRA KÄRR RARE EARTH DEPOSIT AND POTENTIAL BY-PRODUCTS, SWEDEN" prepared for Leading Edge Materials Corp. with effective date August 18, 2021 and issue date August 19, 2021, available on Leading Edge's website <u>www.leadingedgematerials.com</u> and under its SEDAR profile <u>www.sedar.ca</u>. The 2021 Norra Kärr PEA is preliminary in nature, it includes inferred mineral resources that are considered too speculative geologically to have the economic considerations applied to them that would enable them to be categorized as mineral reserves, and there is no certainty that the preliminary economic assessment will be realized. Mineral resources that are not mineral reserves do not have demonstrated economic viability.

This presentation has been prepared by Leading Edge Materials Corp. The scientific, technical and economic information related to the Norra Kärr project has been reviewed and approved by Dr. Rob Bowell of SRK Consulting (UK) Ltd, a chartered chemist of the Royal Society of Chemistry, a chartered geologist of the Geological Society of London, and a Fellow of the Institute of Mining, Metallurgy and Materials, who is an independent Qualified Person under the terms of NI 43-101 for REE deposits. The scientific, technical and economic information related to the Woxna Graphite project has been reviewed and verified by Christopher Stinton of Zenito Limited, BSc (Hons), CEng MIMMM, an independent Qualified Person as defined by NI 43-101.

Strategy and Project Portfolio

Developing a portfolio of critical raw material projects located in the European Union. Critical raw materials are determined as such by the European Union based on their economic importance and supply risk. They are directly linked to high growth technologies such as batteries for electromobility and energy storage, and permanent magnets for electric motors and wind power that underpin the clean energy transition towards climate neutrality.

Woxna Graphite (100%)	 One of few fully-built graphite mines in the western world, ideally located to supply European industry Four deposits under mining leases, fully-built processing plant and infrastructure Targeting a vertically integrated natural graphite mine to lithium-ion battery anode material production 2021 PEA with post-tax Net Present Value(8%) of US\$248m, IRR of 37.4% and EBITDA of US\$49m* Proposed 50/50 JV with Sicona Battery Technologies Pty Ltd for silicon-graphite composite anode materials Investigating planned restart of flake graphite production 	
Norra Kärr REE (100%)	 Significant heavy rare earth deposit with an unusually high enrichment of dysprosium and terbium Ideally located to offer a secure and sustainable supply of rare earth oxides to European industry Proposed production of nepheline syenite at site and off-site production of rare earth oxides 2021 PEA presents post-tax Net Present Value(10%) of US\$762m, IRR of 26.3% and EBITDA of US\$206m** Incorporating newly proposed project design towards Natura 2000 permit and mining lease application 	aphite
Bihor Sud Ni-Co (51%)	 Exploration alliance with local JV partner with the potential to move to 90% ownership Project located in part of the Tethyan Belt in an area with historic mining activities Exclusive exploration license granted in 2022 Opening of underground galleries in January 2023 have revealed over 100 m visible Ni-Co mineralization Continued opening of historic galleries, channel sampling to implement drill program later this year 	_

* See National Instrument 43-101 report entitled "NI 43-101 Technical Report – Woxna Graphite" prepared for Woxna Graphite AB with effective date June 9, 2021 and issue date July 23, 2021. See Leading Edge Materials Corp.'s SEDAR profile on www.sedar.ca or www.leadingedgematerials.com for report and more information. The PEA is preliminary in nature, it includes inferred mineral resources that are considered too speculative geologically to have the economic considerations applied to them that would enable them to be categorized as mineral reserves, and there is no certainty that the PEA will be realized.

** See National Instrument 43-101 report titled "PRELIMINARY ECONOMIC ASSESSMENT OF NORRA KÄRR RARE EARTH DEPOSIT AND POTENTIAL BY-PRODUCTS, SWEDEN" prepared for Leading Edge Materials Corp. with effective date August 18, 2021 and issue date August 19, 2021. See Leading Edge Materials Corp.'s SEDAR profile on www.sedar.ca or <u>www.leadingedgematerials.com</u> for report and more information. The PEA is preliminary in nature, it includes inferred mineral resources that are considered too speculative geologically to have the economic considerations applied to them that would enable them to be categorized as mineral reserves, and there is no certainty that the PEA will be realized. Bihor Sud Nickel-Cobalt

Board and Management

Canadian public company with experienced EU leadership

Lars-Eric Johansson

Past President & CEO Ivanhoe Mines (2006-19) CFO Kinross Gold Corporation CFO Noranda Inc CFO Falconbridge Vice President & CFO Boliden Mineral

Daniel Major

Eric

Krafft

Chairman

Director & Interim CEO

> Corporate Secretary

CEO GoviEx Uranium Inc. (TSXV)

Past Chief Ex

Chief Executive and later Non-Executive Chairman of Basic Element Mining and Resource Division in Russia Mining analyst HSBC Plc and JPM Rio Tinto Rossing Uranium Mine

Private investor and largest shareholder. Serves on the boards of numerous private financial holding and shipowning companies. Director GoviEx Uranium Inc. (TSXV)

Past Trafalgar Shipping/Dragon Maritime Corporate Finance at DVB Bank AG

Manuela Balaj-Coroiu Vancouver based chartered governance professional and corporate secretary

Manuela obtained her Law Degree at the University of West Timisoara in Romania, and continued her studies to obtain her Masters in European Law at the University of Oradea, prior to relocating to Canada.



Sanjay B Swarup

Peter Young

Magnus Leijd

sdo

Geo

Dutch qualified lawyer Founder STAUNCH BV

Past Senior lawyer in the Dutch law firm De Brauw Blackstone Westbroek

CEO and founder SKS Business Services Ltd.

Past CFO Mandalay Resources (TSX)

Past ORSU Resources Oriel Resources MINOPEX Johannesburg Consolidated Industries

Past Tasman Metals Ltd. Lundin Mining North Atlantic Natural Resources

Board & Management Ownership



The Share

- Tickers: LEM.V (TSXV), LEMIF (OTCQB), LEMSE (NFN), 7FL (Fra)
- Quote: CAD \$0.15 / SEK 1.146 (per 5 September 2023)
- Mkt Cap: CAD \$28m / SEK 215m (non-diluted)

Share price LTM (LEM.V; CAD)



-				
As of August 23, 2023				Total
Issued and Outstanding Common Shares				187,262,663
Stock Options	Expiration	Exercise price	Quantity	
	Jan 27/25	0.62	3,200,000	
	Apr 26/26	0.195	500,000	
	Nov 3/27	0.20	700,000	
	Apr 26/28	0.195	4,200,000	
				8,600,000
Warrants	Expiration	Exercise Price	Quantity	
	Dec 30/23	0.10	4,200,000	
	Aug 7/24	0.20	32,000,000	
	Aug 23/25	0.225	7,000	
	Aug 23/27	0.225	21,739,000	
				57,825,416
Fully Diluted:				253,688,079

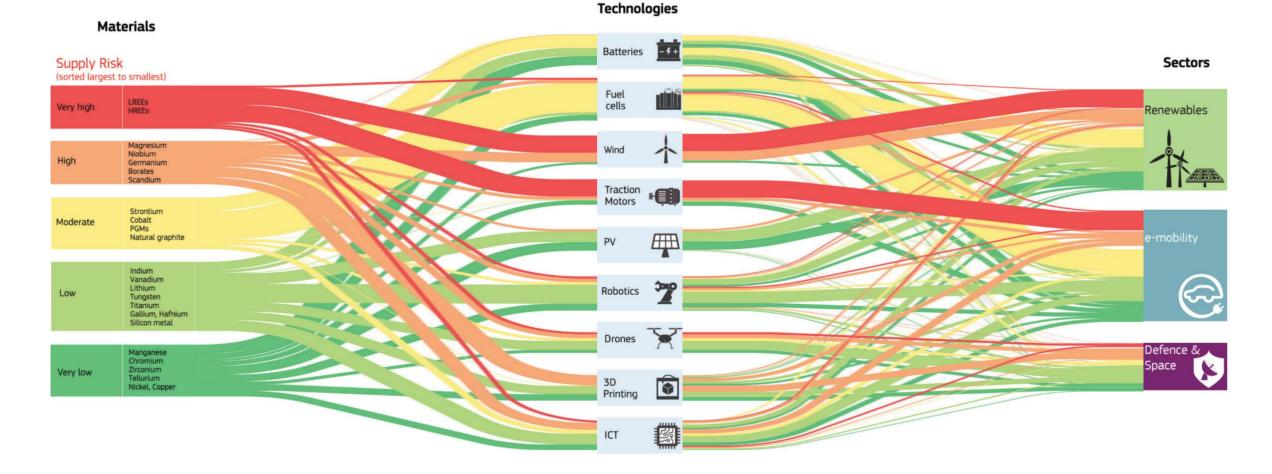
Critical Raw Materials

Supply Risk

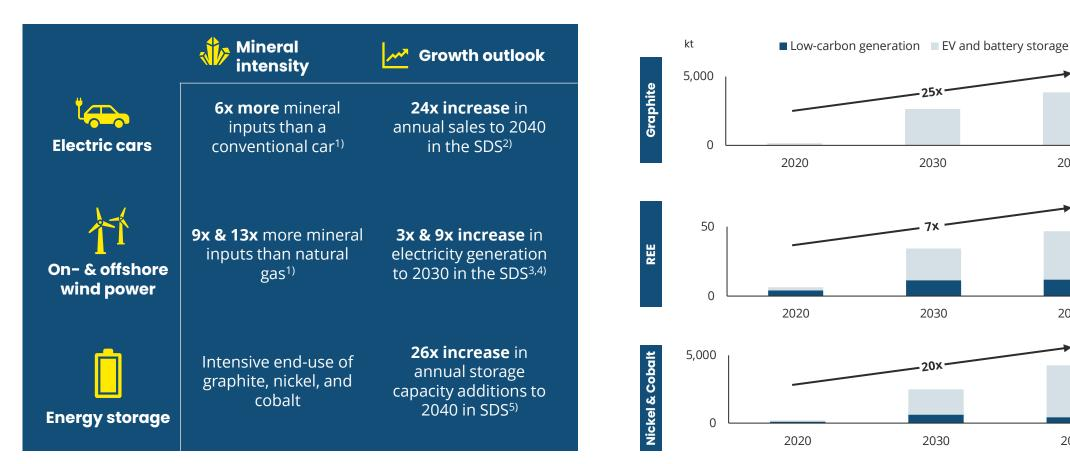
- EU is dependent on imports of CRMs
- A few single countries dominate the export of CRMs which leave the EU vulnerable for supply disruptions

Economic Importance

- CRMs are directly linked to technologies such as batteries and permanent magnets that are critical for growth industries like renewables, energy storage and electromobility
- CRMs enable the transition to a green, digital and autonomous EU



E-mobility and renewables are mineral intensive and built out rapidly...



1) IEA (2021), The Role of Critical Minerals in Clean Energy Transitions, IEA, Paris https://www.iea.org/reports/the-role-of-critical-minerals-in-clean-energy-transitions

2) IEA, Annual electric car sales in the Sustainable Development Scenario, 2020-2040, IEA, Paris https://www.iea.org/data-and-statistics/charts/annual-electric-car-sales-in-the-sustainable-development-scenario-2020-2040; "SDS" is the Sustainable Development Scenario 3) IEA, Offshore wind power generation in the Sustainable Development Scenario, 2000-2030, IEA, Paris https://www.iea.org/data-and-statistics/charts/offshore-wind-power-generation-in-the-sustainable-development-scenario-2000-2030, IEA, Paris https://www.iea.org/data-and-statistics/charts/offshore-wind-power-generation-in-the-sustainable-development-scenario-2000-2030, IEA, Paris https://www.iea.org/data-and-statistics/charts/offshore-wind-power-generation-in-the-sustainable-development-scenario-2000-2030, IEA, Paris https://www.iea.org/data-and-statistics/charts/onshore-wind-power-generation-in-the-sustainable-development-scenario-2000-2030, IEA, P

5) IEA, Annual battery storage capacity additions in the Sustainable Development Scenario, 2020-2040, IEA, Paris https://www.iea.org/data-and-statistics/charts/annual-battery-storage-capacity-additions-in-the-sustainable-development-scenario-2020-2040, 6) IEA, Total mineral demand from new EV sales by scenario, 2020-2040, IEA, Paris https://www.iea.org/data-and-statistics/charts/total-mineral-demand-from-new-ev-sales-by-scenario-2020-2040

...and demand for graphite, REE, cobolt and nickelcobalt grow in tandem⁶⁾

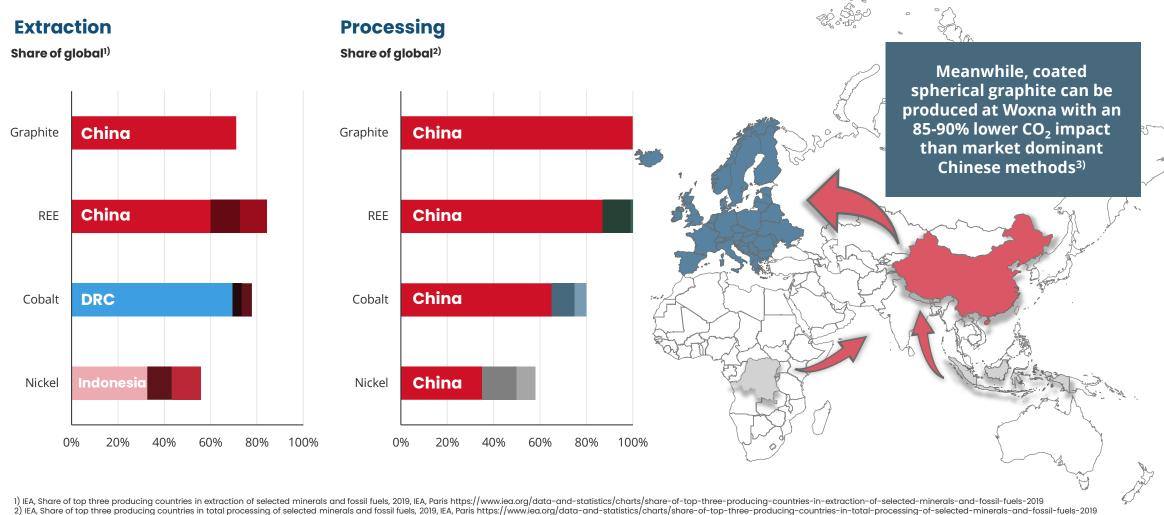
2040

2040

2040

...and the EU is exposed to significant value chain risk

Global extraction of Critical Raw Materials is concentrated to a few countries, and processing even more so – exposing the EU to significant value chain risk, and in term, risk of not making the transition to a green, digital, and autonomous economy

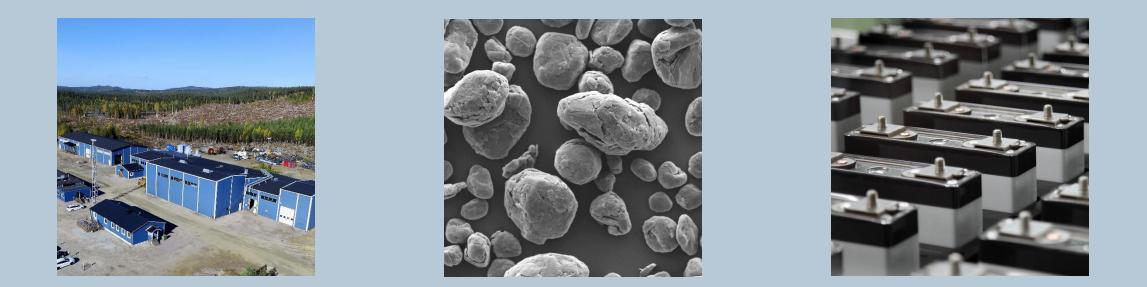


3) Woxna Graphite LCA, see news release dated June 21, 2021: https://leadingedgematerials.com/leading-edge-materials-announces-preliminary-life-cycle-assessment-results-on-woxna-graphite-project/

"Green and digital technologies currently depend on a number of scarce raw materials. We import lithium for electric cars, platinum to produce clean hydrogen, silicon metal for solar panels. 98% of the rare earth elements we need come from a single supplier: China. This is not sustainable. So we must diversify our supply chains."

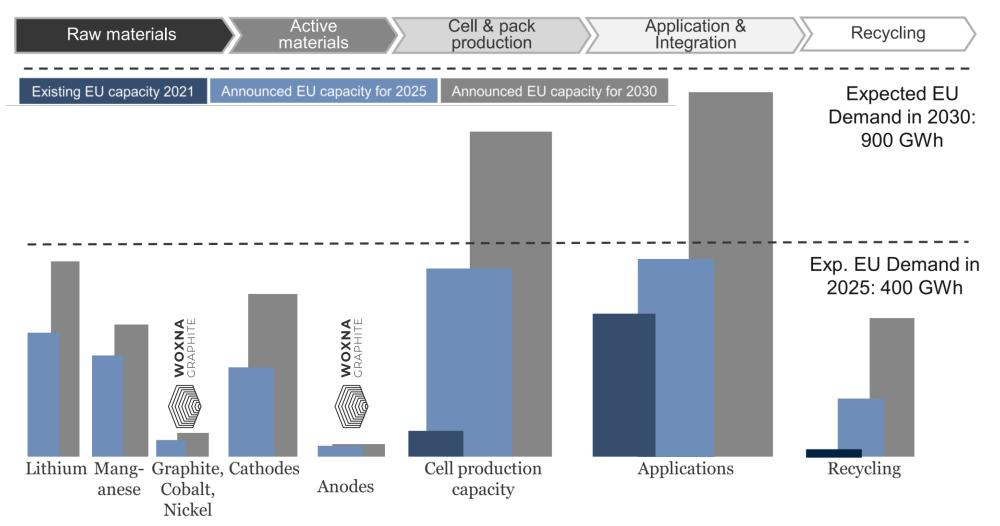
> - Opening speech by European Commission President von der Leyen at the EU Industry Days 2021



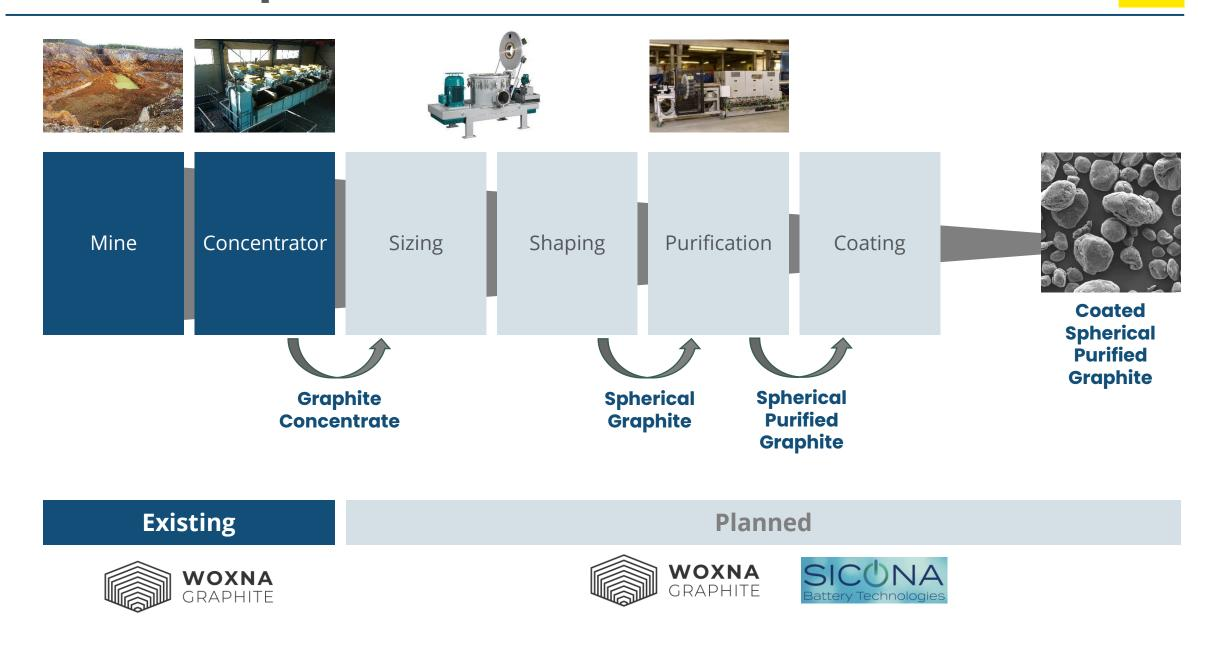


Woxna Graphite Anode project

Predicted share of EU supply vs. expected EU demand until 2030 per value chain step



Woxna Graphite Overview



European Battery Industry

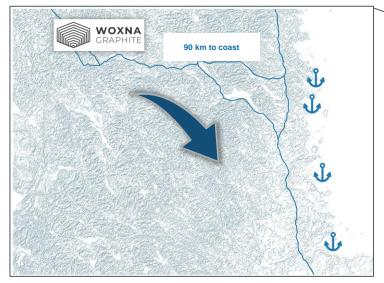
Woxna Graphite is ideally positioned to become a Swedish supplier to the European battery industry

1,000,000 tpa

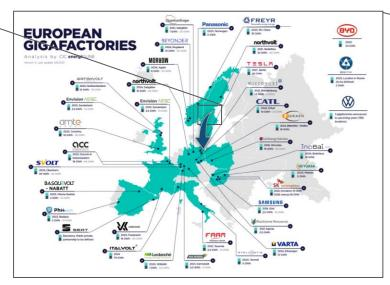
of anode demand by 2030 based on 1,000 GWh battery production planned in Europe **25x** Expected increase in demand for graphite by 2040 (IEA, SDS)

71% - 100%

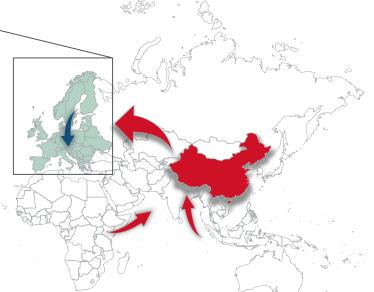
China's global supply dominance of graphite raw material and spherical graphite (Benchmark Mineral Intelligence)



Transport routes on sealed roads from mine site to various port options



Announced gigafactory plans in Europe



Global raw material imports to China and processed materials exports out of China

Financial Highlights

- Post-tax Net Present Value (NPV 8%) of \$248m
- Post-tax IRR of 37.4%
- Accumulated project revenues of \$1,425m
- Average annual EBITDA of \$49m
- Initial Capital Expenditures (CAPEX) of \$121m

Operational Highlights

- Life of Mine (LOM) is 15 years
- LOM average annual plant feed of 159,967 tonnes
- LOM average annual CSPG product 7,435 tonnes

Mineral Resource Estimate – Measured and Indicated

Property	Classification of Mineral Resource	Tonnes (Mt)	Grade C (%)		
	Measured	0.96	9.21		
Kringel	Indicated	1.65	9.09		
Kringel	Sub-total Measured + Indicated	2.61	9.13		
Gropabo	Indicated	2.33	7.72		
Mattsmyra	Indicated	5.83	7.14		
Total	Total Measured + Indicated		7.75		

Mineral Resource Estimate – Inferred

Property	Classification of Mineral Resource	Tonnes (Mt)	Grade C (%)
Kringel		0.39	8.72
Gropabo	Inferred	0.61	8.07
Mattsmyra		1.51	8.06
Total	Inferred	2.51	8.16

Source: ReedLeyton 2021

Notes: Inconsistencies in totals are due to rounding; 4% Cg mill cut-off grade applied for reporting purposes constrained within the MPlan 2021 pitshell; Reported according to CIM Definition Standards 2011; Reported according to CIM Mineral Exploration Best Practice Guidelines (Nov 2018); No geological losses applied; Default Density of 2.7 t/m³ applied to in situ, then Density of 2.82 t/m³ applied to Type A Graphite and Density of 2.86 t/m³ applied to Type B Graphite for Gropabo and Mattsmyra; and Default Density for Kringel remained at 2.7 t/m³; The previous Mineral Resource Estimates for the Project were developed without the constraint of an applied mine plan and open-pit shell. In the light of more rigorous compliance requirements, the Mineral Resources were reported by ReedLeyton within the constraints of the PEA mine plan as a means of demonstrating "reasonable prospects for economic extraction" as required by numerous international reporting codes. No new exploration data was included in the reporting process; Effective date of Mineral Resource Estimate is June 9, 2021; and Mineral resources are not mineral reserves and do not have demonstrated economic viability;

* See National Instrument 43-101 report entitled "NI 43-101 Technical Report – Woxna Graphite" prepared for Woxna Graphite AB with effective date June 9, 2021 and issue date July 23, 2021. See Leading Edge Materials Corp.'s SEDAR profile on www.sedar.ca or www.leadingedgematerials.com for report and more information. The PEA is preliminary in nature, it includes inferred mineral resources that are considered too speculative geologically to have the economic considerations applied to them that would enable them to be categorized as mineral reserves, and there is no certainty that the PEA will be realized.

Woxna Graphite Anode PEA*

The PEA indicates the potential viability of a Swedish operation producing battery grade graphite anode material utilizing an existing graphite mine and concentrator with the addition of a value-add processing facility offsite

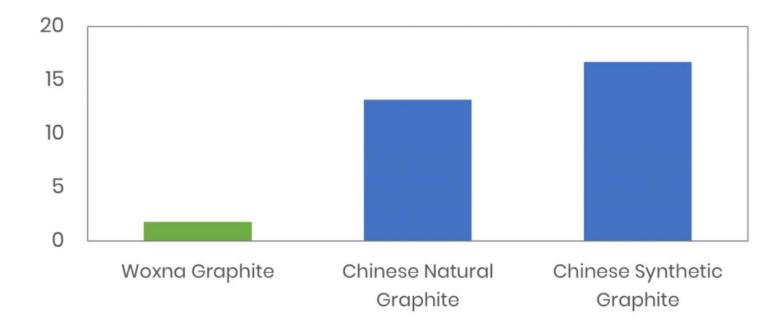
- Thermal purification process which, combined with access to low cost hydropower offers a low carbon footprint for the Project demonstrated through a recently announced life cycle assessment (LCA) report
- Improved waste management process for tailings further improving the sustainability ambitions of the Project
- The PEA utilizes one out of four deposits currently owned by Woxna under granted exploitation concessions, where two of the other deposits also have indicated and inferred mineral resource estimates offering potential upside for further expansion in future development or studies



^{*} See National Instrument 43-101 report entitled "NI 43-101 Technical Report – Woxna Graphite" prepared for Woxna Graphite AB with effective date June 9, 2021 and issue date July 23, 2021. See Leading Edge Materials Corp.'s SEDAR profile on www.sedar.ca or www.leadingedgematerials.com for report and more information. The PEA is preliminary in nature, it includes inferred mineral resources that are considered too speculative geologically to have the economic considerations applied to them that would enable them to be categorized as mineral reserves, and there is no certainty that the PEA will be realized.

Woxna Graphite LCA Results*

- 1 tonne of natural graphite anode material (coated spherical purified graphite ("CSPG")) from natural graphite extracted at the Woxna Graphite mine is forecast to have an impact of 1.8 tonnes CO2 eq
- 85% to 90% lower impact than the current market dominant Chinese alternatives
- Significant factor influencing the dramatically reduced carbon footprint for Woxna Graphite is the access to hydropower as the main electricity source
- 62.5% of the 1.8 tonnes CO2 eq. for Woxna contributed by argon and nitrogen. Local suppliers can offer climate neutral alternatives which would lead to further improvements in Woxna's footprint
- The LCA study was conducted according to the requirements of the ISO-104040:2006 and ISO-14044:2006 standards and used a cradle-to-gate approach



kg CO2 eq.

Proposed 50/50 JV with Sicona*

Targeting the production of advanced natural graphite and silicon-graphite-carbon composite active anode materials

- Sicona is commercialising innovative silicon-graphite-carbon composite anode and binder technology and materials that have been developed over the last ten years at the Australian Institute for Innovative Materials at the University of Wollongong and now owned by Sicona
- Due to its improved storage capacity, silicon graphite composite anode materials attract higher selling prices. However, due to the higher capacity the cost per capacity unit becomes lower for battery cell manufacturers, driving an increased interest to transition into these materials over the future
- Proposed Sweden-based advanced anode materials production facility targeting an annual production of up to 20,000 tonnes per year of multiple active anode materials products using Woxna graphite and other complementary suitable feedstocks such as externally sourced silicon and other carbon or graphite materials utilizing Sicona's significant proprietary IP and know-how

SICUNA Battery Technologies

"Sicona has pioneered a simple & robust production process for high-performance silicon-graphite composite anode and polymer binder materials"

-Christiaan Jordaan CEO

Woxna Graphite Mine









Annual potential anode output from Woxna Graphite* could support the production of lithium-ion batteries needed for a significant amount of electric cars

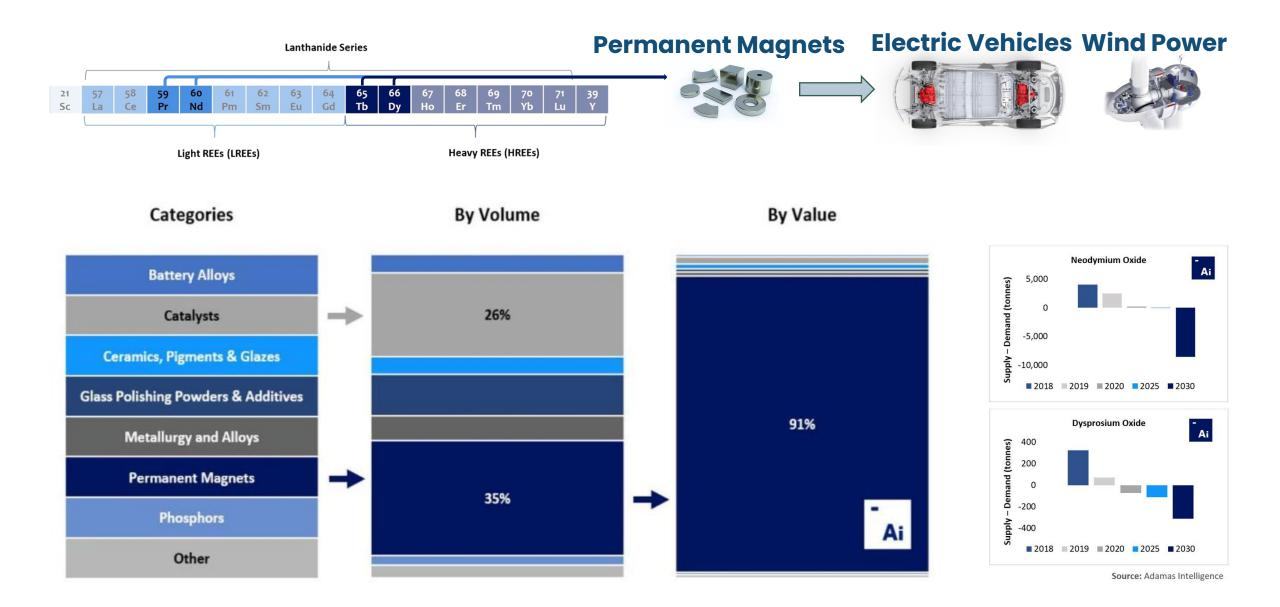


* Management estimate calculations based on publicly available data and product output numbers from National Instrument 43-101 report entitled "NI 43-101 Technical Report – Woxna Graphite" prepared for Woxna Graphite AB with effective date June 9, 2021 and issue date July 23, 2021. See Leading Edge Materials Corp.'s SEDAR profile on www.sedar.ca or www.leadingedgematerials.com for report and more information. The PEA is preliminary in nature, it includes inferred mineral resources that are considered too speculative geologically to have the economic considerations applied to them that would enable them to be categorized as mineral reserves, and there is no certainty that the PEA will be realized. Image source: Polestar

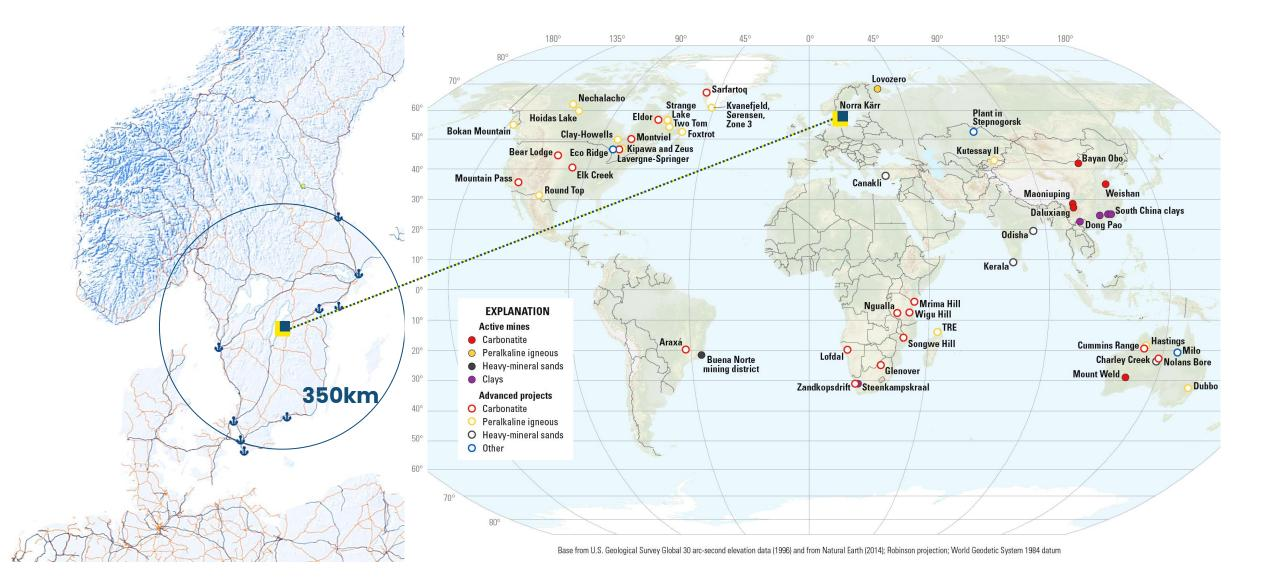


Norra Kärr HREE Project

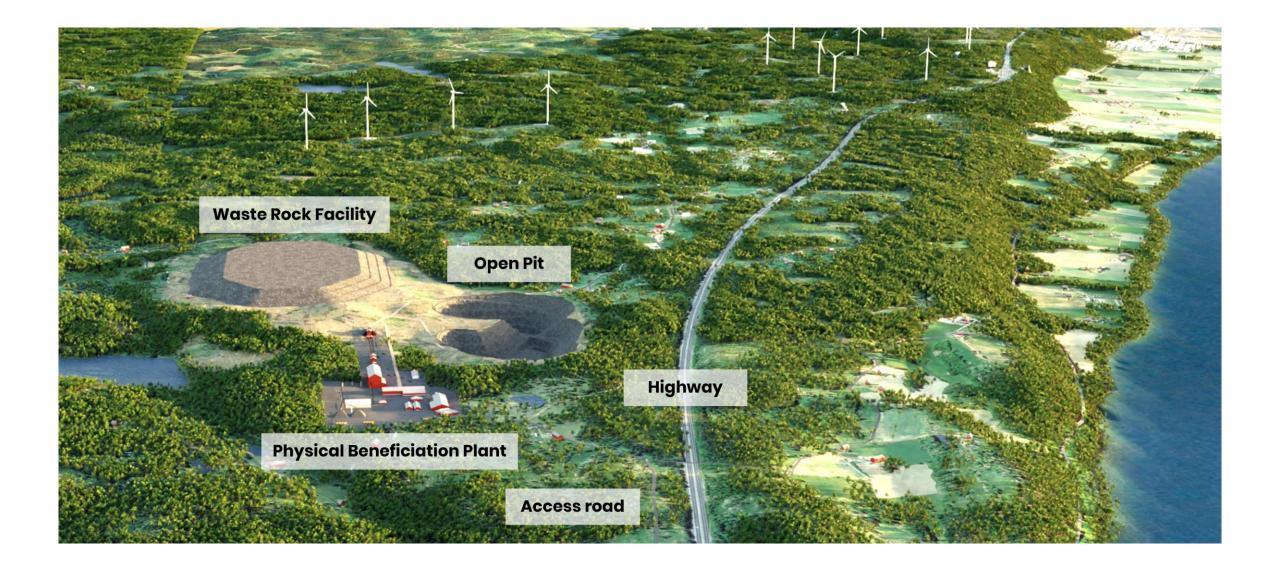
Rare Earth Elements and permanent magnets



Location of Norra Kärr



Norra Kärr Site Plan Overview



Norra Kärr Mineral Resource Statement

Norra Karr Mineral Resource Statement (SRK, 18 August 2021)*

Mineral Resource	Tonnes	TREO	ZrO ₂	Nb₂O₅	Nepheline Syenite
Classification	(Mt)	(%)	(%)	(%)	(%)
Inferred	110	0.5	1.7	0.05	65

*Notes:

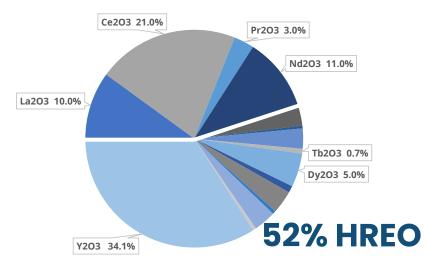
- 1. Effective date 18 August 2021.
- 2. Qualified Person Mr Martin Pittuck MSc C.Eng
- 3. Mineral Resources are not Mineral Reserves until they have Indicated, or Measured confidence and they have modifying factors applied and they have demonstrated economic viability based on a Feasibility Study or Prefeasibility Study.
- There is no guarantee that Inferred Mineral Resources will convert to a higher confidence category after future work is conducted.
- 5. The Mineral Resources reported have been constrained using an open pit shell assuming the deposit will be mined using open pit bulk mining methods and above a cut-off grade of USD150/t., including a 30% premium on projected commodity prices and unconstrained by commodity production rates and the 260m highway buffer zone.
- 6. The Mineral Resources reported represent estimated contained metal in the ground and has not been adjusted for metallurgical recovery.
- Total Rare Earth Oxides (TREO) includes: La₂O₃, Ce₂O₃, Pr₂O₃, Nd₂O₃, Sm₂O₃, Eu₂O₃, Gd₂O₃, Tb₂O₃, Dy₂O₃, Ho₂O₃, Er₂O₃, Tm₂O₃, Yb₂O₃, Lu₂O₃, Y₂O₃.
- 8. Heavy Rare Earth Oxides (HREO) include: Eu2O3, Gd2O3, Tb2O3, Dy2O3, Ho2O3, Er2O3, Tm2O3, Yb2O3, Lu2O3, Y2O3

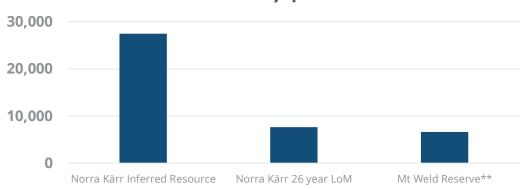
9. HREO is 52% of TREO

Norra Karr Rare Earth Element Distribution

Light REO proportion of Total REO						Heav	y REO	propo	rtion o	of Tota	I REO			
La_2O_3	Ce_2O_3	Pr ₂ O ₃	Nd_2O_3	Sm_2O_3	Eu ₂ O ₃	Gd_2O_3	Tb ₂ O ₃	Dy ₂ O ₃	Ho ₂ O ₃	Er2O₃	Tm_2O_3	Yb ₂ O ₃	Lu ₂ O ₃	Y_2O_3
0.100	0.210	0.030	0.110	0.030	0.004	0.030	0.007	0.050	0.010	0.034	0.005	0.033	0.005	0.340
	0.48				0.48 0.52									

Resource REO Distribution

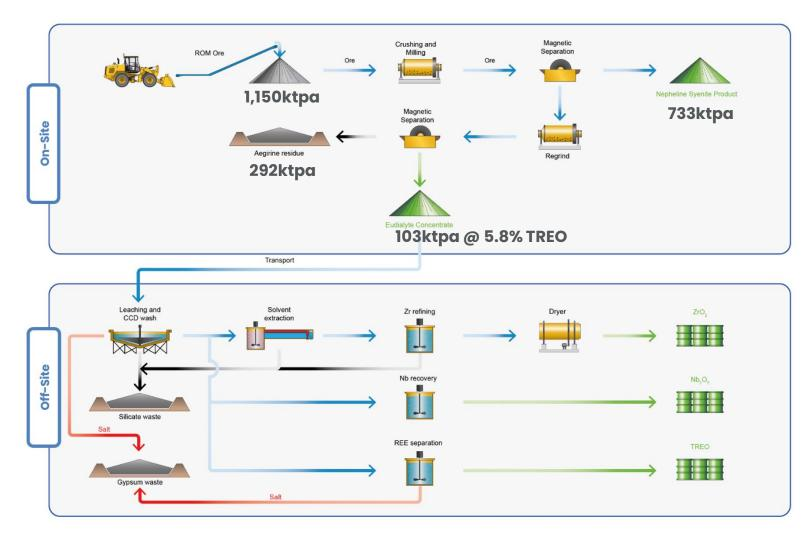




* See National Instrument 43-101 report titled "PRELIMINARY ECONOMIC ASSESSMENT OF NORRA KÄRR RARE EARTH DEPOSIT AND POTENTIAL BY-PRODUCTS, SWEDEN" prepared for Leading Edge Materials Corp. with effective date August 18, 2021 and issue date August 19, 2021. See Leading Edge Materials Corp.'s SEDAR profile on www.sedar.ca or www.leadingedgematerials.com for report and more information. The PEA is preliminary in nature, it includes inferred mineral resources that are considered too speculative geologically to have the economic considerations applied to them that would enable them to be categorized as mineral reserves, and there is no certainty that the PEA will be realized.
** August 6, 2018 – Lynas Corporation Ltd, Reserve update

Contained dysprosium

Norra Kärr 2021 PEA*



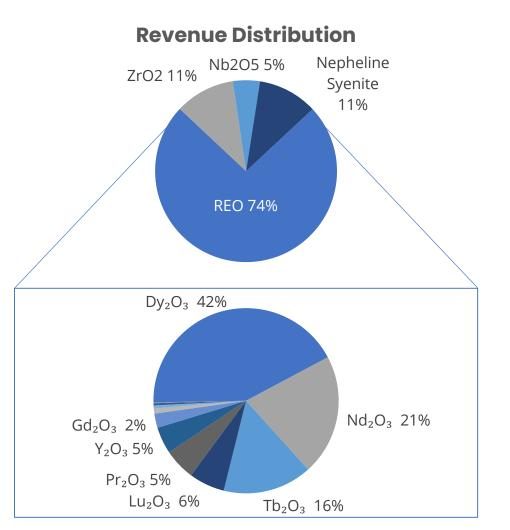
Operational Highlights

- Life of Mine (LOM) is 26 years
- LOM average annual
 - Mining rate of 1,150,000 tonnes
 - strip ratio of 0.32
 - TREO 5,341 tonnes
 - Magnet REOs (Nd, Pr, Dy, Tb) 1,005 tonnes
 - Dy₂O₃: 248 tonnes
 - Tb_2O_3 : 36 tonnes
 - Nd₂O₃: 578 tonnes
 - Pr₂O₃: 143 tonnes
 - Nepheline Syenite co-product 732,885 tonnes
 - Zirconium dioxide co-product 10,200 tonnes
 - Niobium oxide product 525 tonnes

* See National Instrument 43-101 report titled "PRELIMINARY ECONOMIC ASSESSMENT OF NORRA KÄRR RARE EARTH DEPOSIT AND POTENTIAL BY-PRODUCTS, SWEDEN" prepared for Leading Edge Materials Corp. with effective date August 18, 2021 and issue date August 19, 2021. See Leading Edge Materials Corp.'s SEDAR profile on www.sedar.ca or www.leadingedgematerials.com for report and more information. The PEA is preliminary in nature, it includes inferred mineral resources that are considered too speculative geologically to have the economic considerations applied to them that would enable them to be categorized as mineral reserves, and there is no certainty that the PEA will be realized.

Financial Highlights

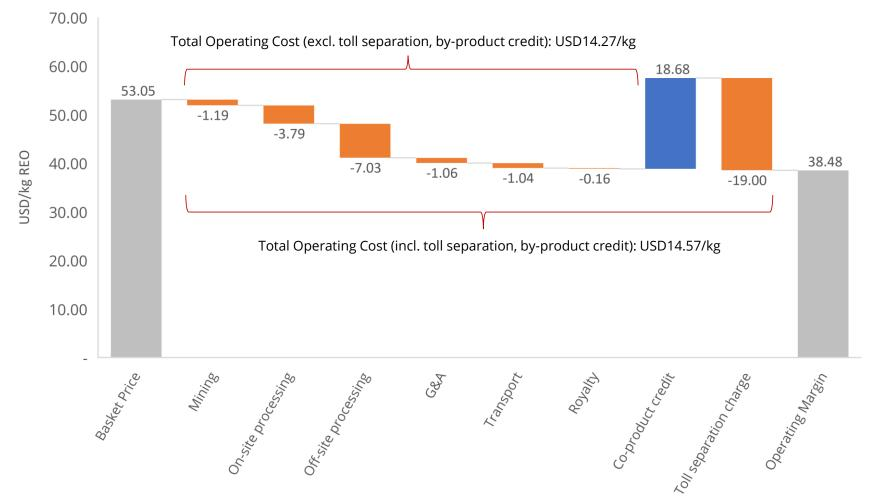
- Post-tax Net Present Value (NPV 10%) of \$762M
- Post-tax Internal Rate of Return (IRR) of 26.3%
- Accumulated LoM project revenues of \$9,962M
- Average annual EBITDA of \$206M
- Initial Capital Expenditures (CAPEX) of \$487M
 - Split across \$165m on-site and \$323m off-site
- Pre-tax Payback Period from first production of 5.1 years
- Life of mine average gross basket price per kg of separated mixed REO product at \$53



^{*} See National Instrument 43-101 report titled "PRELIMINARY ECONOMIC ASSESSMENT OF NORRA KÄRR RARE EARTH DEPOSIT AND POTENTIAL BY-PRODUCTS, SWEDEN" prepared for Leading Edge Materials Corp. with effective date August 18, 2021 and issue date August 19, 2021. See Leading Edge Materials Corp.'s SEDAR profile on www.sedar.ca or www.leadingedgematerials.com for report and more information. The PEA is preliminary in nature, it includes inferred mineral resources that are considered too speculative geologically to have the economic considerations applied to them that would enable them to be categorized as mineral reserves, and there is no certainty that the PEA will be realized.

Norra Kärr 2021 PEA*





* See National Instrument 43-101 report titled "PRELIMINARY ECONOMIC ASSESSMENT OF NORRA KÄRR RARE EARTH DEPOSIT AND POTENTIAL BY-PRODUCTS, SWEDEN" prepared for Leading Edge Materials Corp. with effective date August 18, 2021 and issue date August 19, 2021. See Leading Edge Materials Corp.'s SEDAR profile on www.sedar.ca or <u>www.leadingedgematerials.com</u> for report and more information. The PEA is preliminary in nature, it includes inferred mineral resources that are considered too speculative geologically to have the economic considerations applied to them that would enable them to be categorized as mineral reserves, and there is no certainty that the PEA will be realized.

Norra Kärr 2021 PEA* vs 2015 PFS

- More than 50% of total mined material is planned to be sold as products compared with less than 1% in the previously project submitted for permitting
 - Opportunity for further improvement with waste rock for construction material and aegirine for paint pigment or block colouring
- Only mining, crushing, milling and magnetic separation at site.
- Chemical processing moves to a more suitable off-site location
- Waste at site is aegirine, dry stacked in a lined impoundment together with waste rock
- No wet tailings at site
- 80% reduction in land area usage
- 50% reduction in water requirements, and no processing water discharge planned

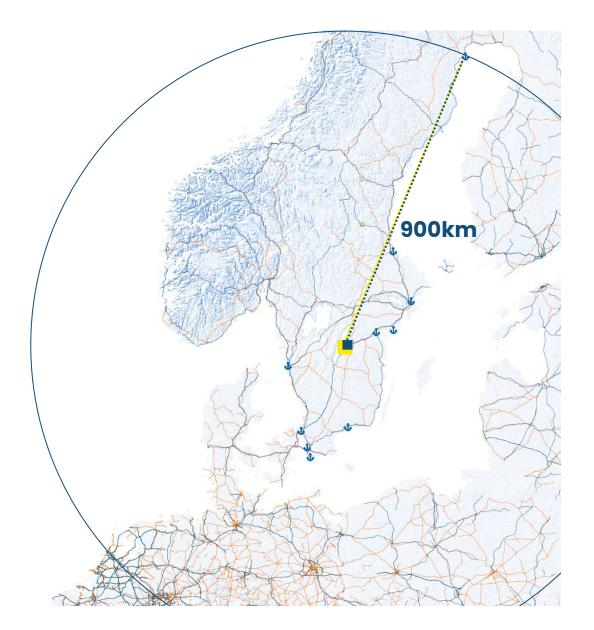
^{*} See National Instrument 43-101 report titled "PRELIMINARY ECONOMIC ASSESSMENT OF NORRA KÄRR RARE EARTH DEPOSIT AND POTENTIAL BY-PRODUCTS, SWEDEN" prepared for Leading Edge Materials Corp. with effective date August 18, 2021 and issue date August 19, 2021. See Leading Edge Materials Corp.'s SEDAR profile on www.sedar.ca or www.leadingedgematerials.com for report and more information. The PEA is preliminary in nature, it includes inferred mineral resources that are considered too speculative geologically to have the economic considerations applied to them that would enable them to be categorized as mineral reserves, and there is no certainty that the PEA will be realized.

Norra Kärr 2021 PEA Environmental Context



Off-site Chemical Plant Localization

- Luleå chosen conceptually due to vicinity of sulphuric acid production, brownfield industrial areas and logistics
- Access to low cost low carbon footprint hydropower
- 900 kilometers by train
- Other locations in Sweden, or neighbouring countries will be evaluated



Sustainability Opportunity of Norra Kärr

Comparison of dysprosium production from different resources by life cycle assessment

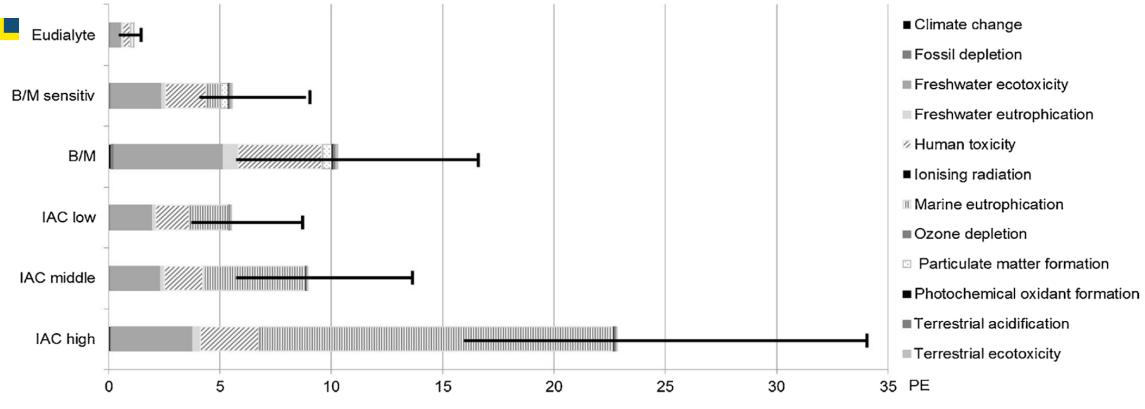
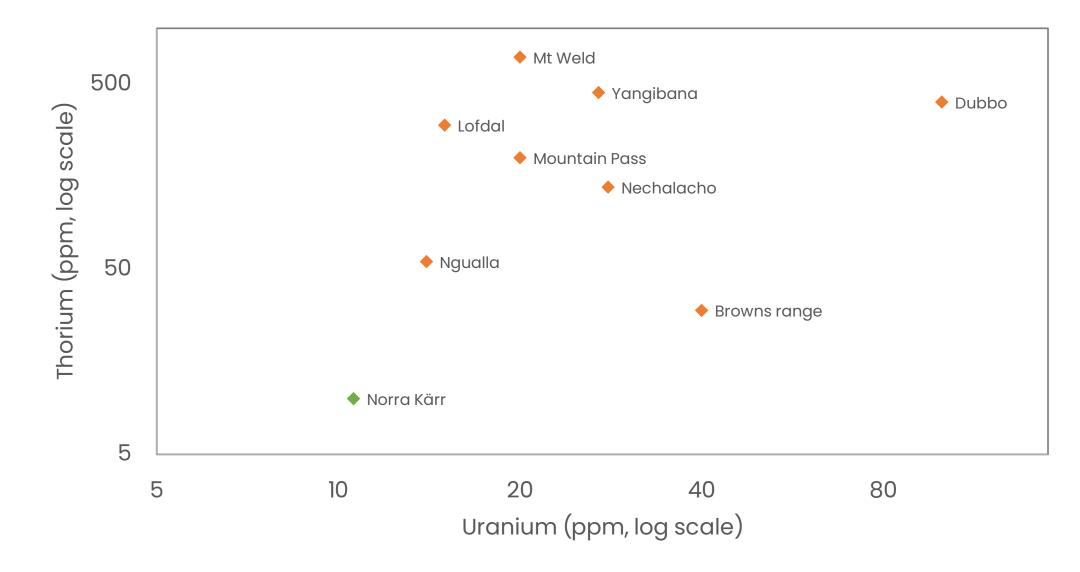


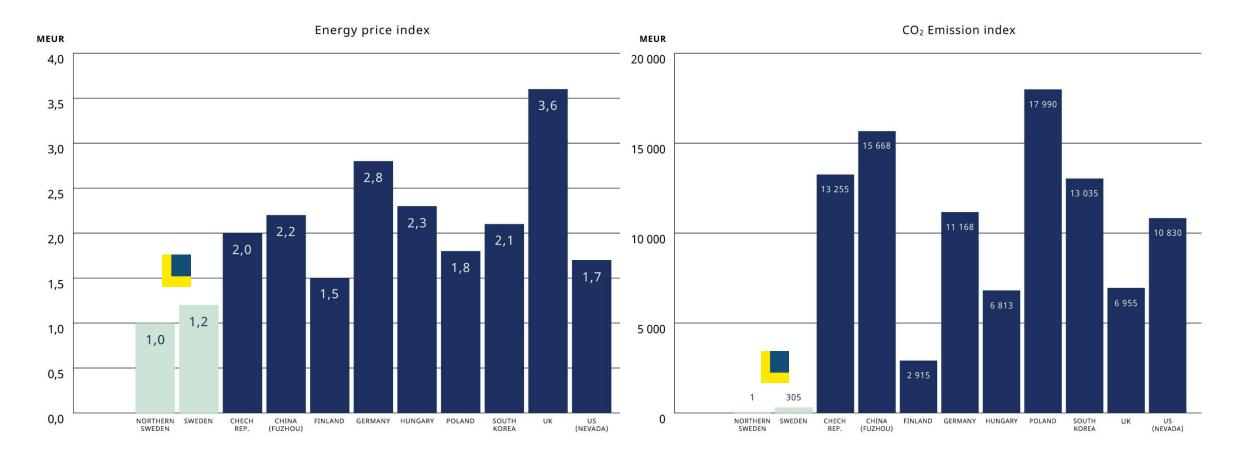
Fig. 3. Normalised impacts of process chains in person equivalents per kg Dy with deviation.

Source: Zapp, 2018

Radionuclide Content

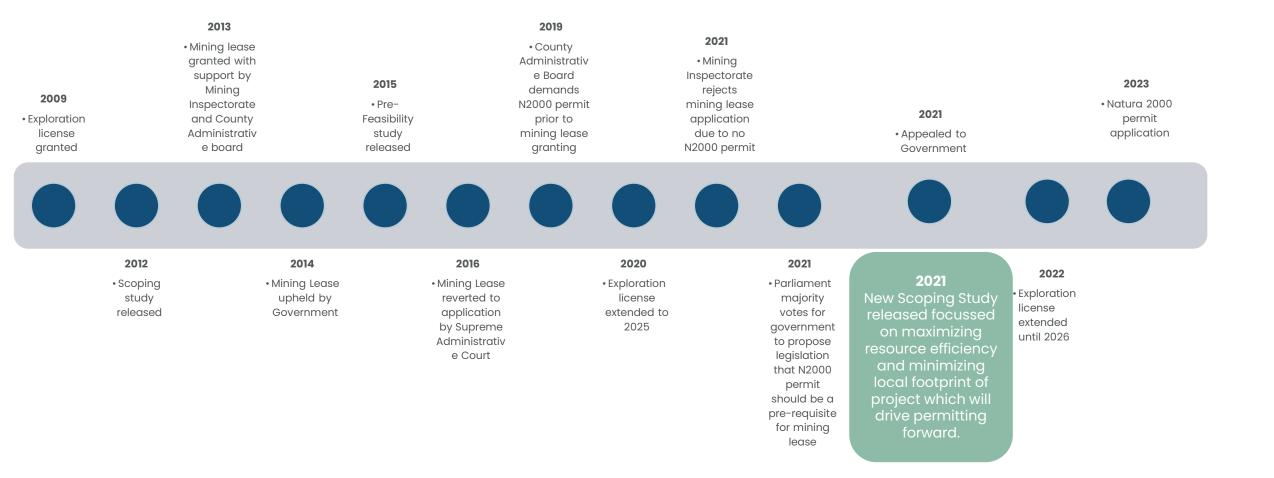


Sweden's Power Advantage



Source: NodePole

Social License of Norra Kärr



Annual potential output from Norra Kärr* could support the production of NdFeB permanent magnets needed for a significant amount of electric cars

1200000Pr Nd Praseodymium 144.24 140.908 19000000Tb Dv Dysprosiur 162.50

* Management estimate calculations based on publicly available data and product output numbers from National Instrument 43-101 report titled "PRELIMINARY ECONOMIC ASSESSMENT OF NORRA KÄRR RARE EARTH DEPOSIT AND POTENTIAL BY-PRODUCTS, SWEDEN" prepared for Leading Edge Materials Corp. 's SEDAR profile on www.sedar.ca or www.leadingedgematerials.com for report and more information. The PEA is preliminary in nature, it includes inferred mineral resources that are considered too speculative geologically to have the economic considerations applied to them that would enable them to be categorized as mineral reserves, and there is no certainty that the PEA will be realized. Image source: Polestar

Bihor Sud Exploration Project

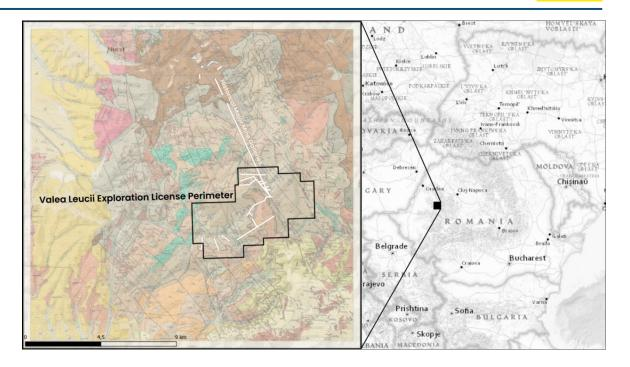
Romania Bihor Sud Nickel-Cobalt Project

Overview

- JV from 2018 with 51% ownership with potential to move to 90%. Local JV partner operates a Dolomite mine in the area offering shared resources and local knowledge
- Located in the upper Cretaceous metallogenic belt, part of the Tethyan Belt in a historic mining area with a number of historic mines, one being a significant uranium mine
- Initial prospecting campaign and sampling from past mine workings indicates potential for high grade nickel-cobalt mineralization

Opportunity

- Bihor Sud is a relatively isolated site whilst the road and power network is well developed due to prior mining and forestry. No permanent residences lie within 5km of the Exploration License boundary.
- Exclusive five year exploration license was granted on 12 May 2022 moving the project towards pre-submitted exploration program. A two year-extension is possible.
- Romania is a historic mining country but nowadays one of Europe's economically weaker nations which should attract interest from strategic investors.

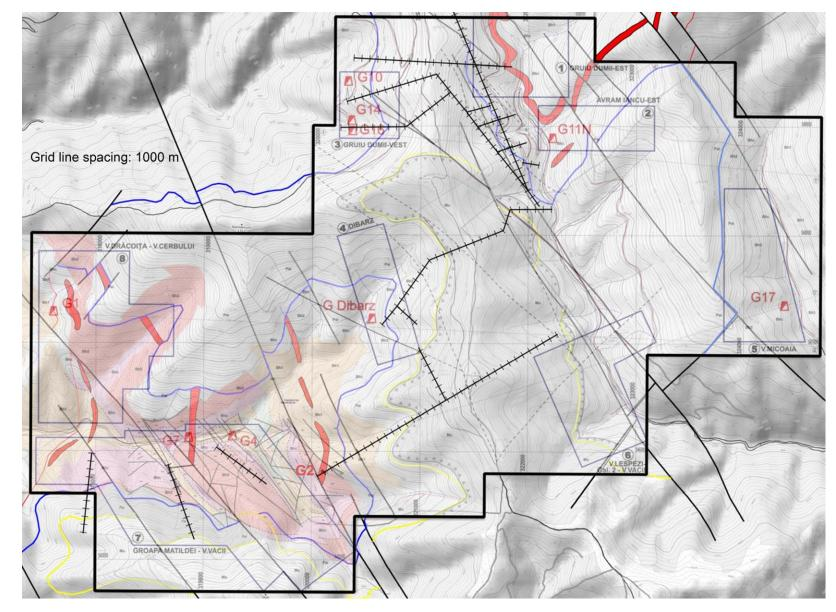




Bihor Sud Exploration License

Historic mining camp


- Tens of kilometers of galleries are developed in the license area, previously targeting and mining uranium in replacement orebodies on carbonate.
- A separate, close-by mineralization phase yielded Co-Ni-bodies, which was ignored because the responsible division of 1960-90s Romanian state mining only targeted what was then called "strategic metals", which did not include Co and Ni.
- Abundant and extensive Co-Ni-mineralization has been reported from the galleries, especially in the north (area with G10-G16 on the map).
- For administrative reasons, LEM achieved first the opening of galleries G4 and G7 in the southwestern periphery.
- Waste dump samples suggest the presence of Co-Ni chiefly in G7, but also Zn-Pb-Cu-Ag mineralization in G4. Zn-Pb-Cu-Ag has reportedly been mined from G. Dibarz.



Bihor Sud Samples



Stringers of Co-Ni mineralization in low grade metamorphic sediments



Oxidized Co-Ni mineralization yielding greenish colours in low grade metamorphic dark sediments



Sampled rock from previously mined polymetallic deposit showing massive sulphides including bornite, malachite and chalcopyrite



Bihor Sud – In situ Co-Ni mineralization

- On 23 January 2023, the Company reported having entered two of the targeted historic galleries
- The Company is ahead of schedule because of stringently following all applicable procedures
- Initial visual inspection highlights continuous Ni-Co mineralization over 100 m in the first re-opened gallery



Above: Piece of a Co-Ni-vein discovered 525 m from the branching point in the cross-cut from G7 towards G4. Hand-held XRF reading on this sample: 4.76 % Co, 20.17 % Ni. Below: Powdery, greenish nickel oxide minerals on the gallery wall and rocks on the gallery floor. Yellow magnetic pen for scale.





Left: Powdery, pinkish cobalt oxide mineral on foliation in graphitic schist. Individual Co-oxide mineral grains are about 1 mm across.

Below: Pinkish cobalt oxide mineral weathering from schists. Hammer for scale.



The reader is cautioned that such measurements cover only the surface of a rock with an area on the order of 1 cm2 and are neither representative, nor do they indicate reliable mineralization grades. In the context of the work performed here, this XRF-reading has the sole purpose of demonstrating the presence of cobalt and nickel in the encountered mineralization.

Romania Bihor - Project Update


Gallery safety

- The two re-opened historic galleries G4 and G7 are technically in a very good condition
- Measurements of the air quality detected radon, which needed to be reduced for a safe work environment.
- The Company and Romanian contractors installed ventilation systems in G4 and G7 successful removal of radon creating a safe work environment for LEM's geologists and partners.
- Mapping and channel sampling currently in process. Surface and underground drilling programs being planned for later this year.

Co-Ni assays (by ALS)

• Grab samples of various styles of in-situ Co-Ni mineralization in G7 confirms earlier results from the waste dump:

Sample ID	Co [%]	Ni [%]	Fe [%]	As [%]	S [%]	Au [ppm]
G7236A7M10	0.53	>30.0	0.23	>10.0	1.08	0.70
G7325	0.31	0.11	1.98	0.59	0.23	0.19
G7525	4.71	13.6	2.08	>10.0	1.60	0.12



Current and Future Focus

Woxna Anode project

- Working with equipment suppliers for bulk samples of anode precursor material
- Natural graphite and graphite-composite anode material qualifications together with Sicona for binding JV discussions
- Localization studies for anode material plant in Sweden
- Investigating restart of flake graphite production

Norra Kärr HREE project

- Natura 2000 permit application, followed by mining lease application based on new project
- New PFS
- Magnetic separation beneficiation testwork to produce
 representative material bulk samples
- Product development for nepheline syenite, aegirine and waste rock

Bihor Sud project

 Continuing exploration work programme: Channel sampling galleries – leading towards designing drill programme

Corporate and Financial

- Internally funded through options and warrants that are in the money for planned development initiatives over next 12 months
- Increasing investor awareness
- Maintaining engagement with EU industrial alliances to support the establishment of secure and sustainable EU value chains, and enabling access to future public funding instruments

Future

- Woxna Anode project
 - Incorporate JV with Sicona
 - 500 tpa anode material demonstration plant and customer qualification trials
- Norra Kärr HREE project
 - Commercialization of industrial mineral products
 - Hydrometallurgical pilot plant
 - Separation capability development
- Bihor Sud project
 - Resource statement



c+www.leadingedgematerials.com

info@leadingedgematerials.com

@LeadingEdgeMtls

TSX.V: LEM Nasdaq First North: LEMSE OTCQB: LEMIF FRA: 7FL Woxna Graphite

Norra Kärr REE

Bihor Sud Nickel-Cobalt